

# 请承认书

Version No.: <u>V2.2</u>

	昊 翔	电	丁	月 片	尺	公	可
Changzho	u HaoX	iang	Elect	ronic	C	o., L	.TD
客户名	3 称						
CUSTOME	R NAMER	:					
产品名	3 称						
COMMODITY : SMD PIEZO BUZZER							
产品型号							
MODEL NO	MODEL NO : TDA-M10220						
客户料	斗号						
PART NO							
		<u> </u>			1		
审核	秦皓	i	主			丁华 Ju	1.09,2020
审核	秦皓	Ī	主			丁华 Ju	ıl.09,2020
审核	<b>秦</b> 皓 客 户	i i		, ,		丁华 Ju	1.09,2020
审 核	秦皓 客 认			, ,		丁华 Ju	11.09,2020
	客户			栏			1.09,2020
	客户			栏			11.09,2020
	客户		认	栏	限	收	司.09,2020

常州公司:

江苏省常州市戚区潞城镇富民路 286 号

TEL:86-519-8363089 13585451311

FAX:86-519-88353844

 $\hbox{$E$-mail: $\underline{sales@tda$-buzzer.com}$ $\underline{sales2@tda$-buzzer.com}$}$ 

南通工厂:

江苏如皋市郭元镇工业园辰翔工业区

TEL:86-513-87910588 871919168

FAX:86-513-87915598

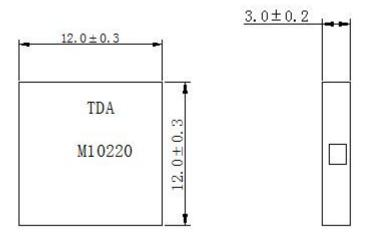
## A. SCOPE

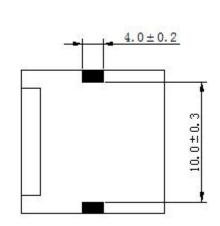
This specification applies piezo buzzer, TDA-M10220

## **B. SPECIFICATION**

No.	Item	Unit	Specification	Condition
1	Oscillation Frequency	Hz	2000	square wave
2	Operating Voltage	Vp-p	25max	square wave
3	Current Consumption	mA	MAX. 3	at 5Vp-p ,2000Hz
4	Sound Pressure Level	dB	MIN. 70	at 10cm 5Vp-p 2000Hz
5	Operating Temperature	${\mathbb C}$	-30 ~ +120	
6	Storage Temperature	$^{\circ}$	-40 ~ +120	
7	Dimension	mm	12x12x3	See appearance drawing
8	Weight (MAX)	gram	0.3	
9	Housing Material		LCP	
10	Leading Pin		Tin Plated Brass(Sn)	See appearance drawing
11	Environmental Protection Regulation		RoHS	

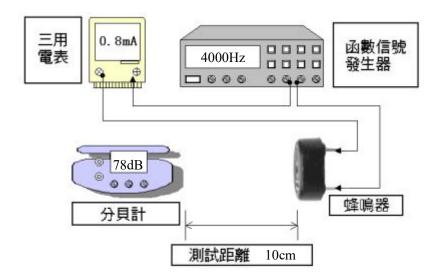
## **C. APPEARANCE DRAWING**



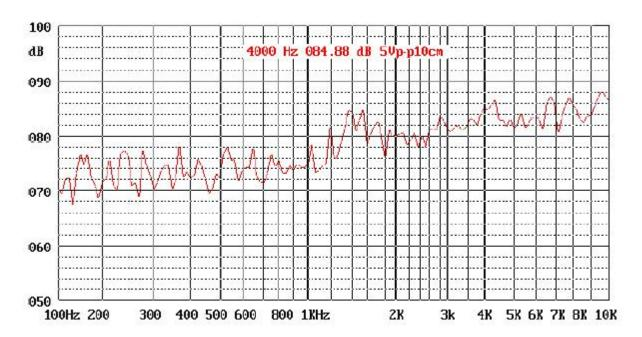


Unit:mm Tolerance :  $\pm$ 0.5mm

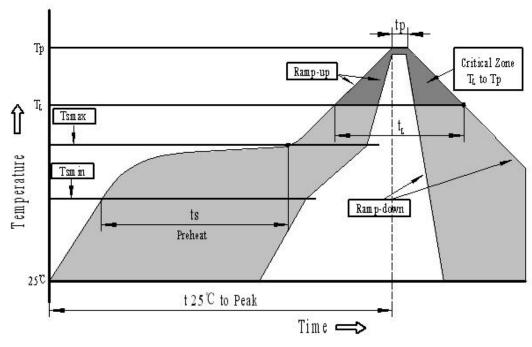
## D. RECOMMEND DIRVING CIRCUIT



### **E.FREQUENCY CURVE**



## F.RECOMMENDED TEMP. PROFILE FOR REFLOW OVEN



Profile Feature	Pb-Free Assembly
Average ramp-up rate(T <sub>L</sub> to Tp)	3℃/second max.
Preheat	
-Temperature Min.(Ts <sub>min</sub> )	150℃
-Temperature Min.(Ts <sub>max</sub> )	200℃
-Temperature Min.(ts)	$60{\sim}180$ seconds
Ts <sub>max</sub> to T <sub>L</sub>	
-Ramp-up Rate	3℃/second max.
Time maintained above:	
- Temperature(T∟)	217℃
-Time(T <sub>L</sub> )	60∼150 seconds
Peak temperature(Tp)	245℃+0/-5℃
Time within 5℃of actual Peak temperature (tp)	6 seconds max.
Ramp-down Rate	6℃/second max.
Time 25℃ to Peak Temperature	8 minutes max.

## **G. RELIABLY TEST**

NO.	ITEM	TESTING CONDITION	VARIANCE AFTER TEST
1	High temp. storage life	The part shall be capable of withstanding a storage temperature is +120℃ for 96 hours	
2	Low temp. storage life	The part shall be capable of withstanding a storage temperature is -40℃ for 96hours	Being placed for 4
3	Temp. Cycle	The part shall be subjected to 5 cycles. One cycle shall be consist of:  120°C  20°C  20°C  0.5  0.5H  0.25  0.5H  0.5H  0.5H  0.25  3hours	hours at 25°C, buzzer shall be measured. The value of oscillation frequency and current consumption should be in ±10% compared with initial one. The SPL should be in ±10dB compared with initial one.
4	Humidity Test	40±2℃, 90∼95% RH, 96hours	
5	Vibration Test	The part shall be subjected to a vibration cycle is 10Hz in a period of 1 minute. Total peak amplitude shall be 1.52mm(9.3g).  The vibration test shall consist of 2 hours per plane in each three mutually perpendicular planes for a total time of 6 hours.	The value of oscillation frequency and current consumption
6	Shock	Sounder shall be measured after being applied shock (980m/s²) for each three mutually perpendicular directions to each of 3 times by half sine wave.	should be in±10%compared with initial ones.
7	Drop Test	Dropped naturally from 700mm height onto the surface of 10mm thick wooden board. 2 directions-upper and side of the part are to be applied.	The SPL should be in ±10dB compared with initial one.
8	Lead pull	The part shall be pushed with a force of 9.8N for 10±1 seconds behind the part.	After the test part shall meet specifications without any degradation in appearance and performance.
9	Recommende d temp. Profile for Reflow Oven	Shown in Fig.1	

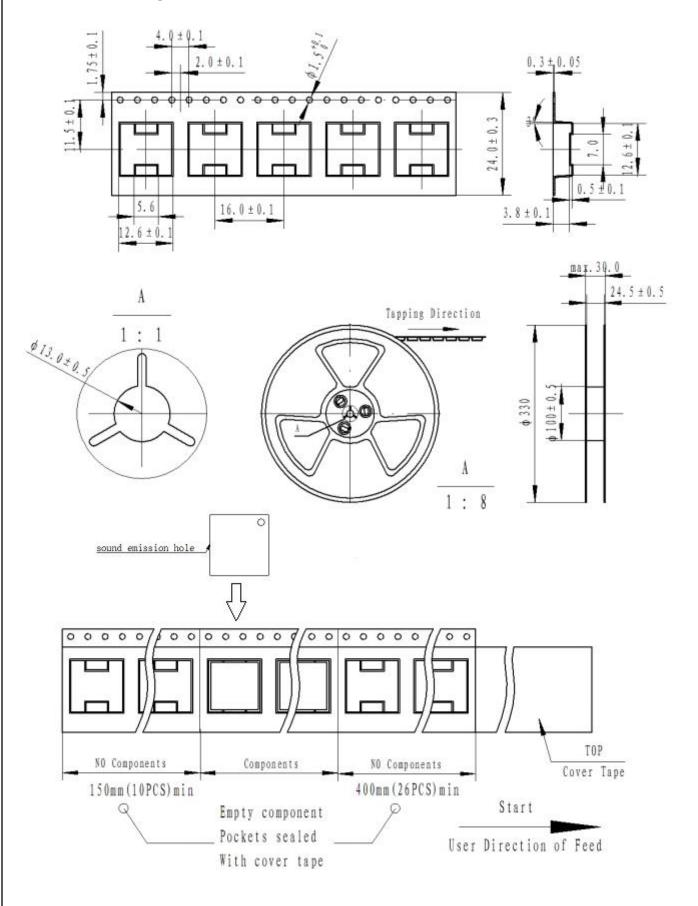
Warranty: For a period of one year from date of manufacture under normal operations.

#### **TEST CONDITION**

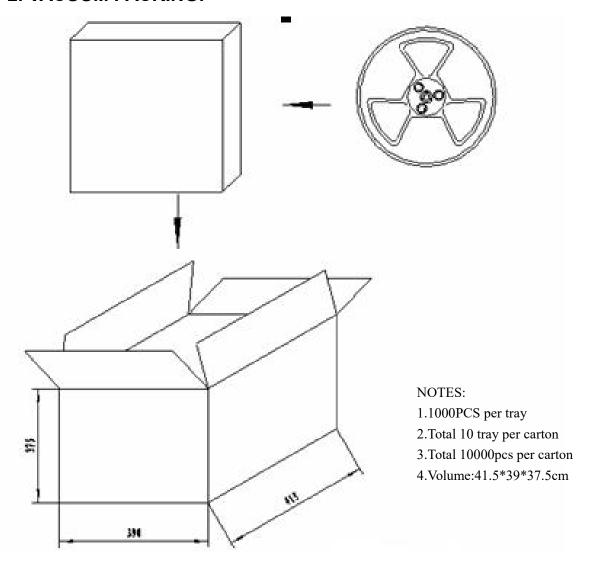
**Standard Test Condition :** a) Temperature :  $+5 \sim +35^{\circ}$ C b) Humidity : 45-85% c) Pressure : 860-1060mbar **Judgment Test Condition:** a) Temperature :  $+25\pm2^{\circ}$ C b) Humidity : 60-70% c) Pressure : 860-1060mbar

## H. PACKING STANDARD

## H-1. PACKING:



#### H-2. VACUUM PACKING:



#### I. NOTE CAUTIONS

- **a.** Can not be applied DC bias voltage and a sounding body or pronunciation elements, otherwise its insulation resistance will decrease and the use of performance degradation.
- b. Can not be imposed over pronunciation body or pronunciation components allows the use of voltage range of the voltage on the.
- **C.** Please pay attention in welding process, don't let soldering flux invasion into the sound chamber, otherwise flux can cause defect conduction.
- **d.** Use should handle with care, avoiding direct pressure contact, or inadvertently falling down, to prevent the occurrence of fault, or the generation characteristics of abnormal movements.

#### J. NOTICE ON PRODUCT STORAGE

**a**. Please store the products in room where the temperature / humidity is stable. And avoid such places where there are large temperature changes. Please store the products under the following conditions :

Temperature: -10 to +40 (degree C)

Humidity: 15 to 85% R.H.

- b. Expire date (Shelf life) of the products is 6 months after delivery under the conditions of a sealed and an unopened package. Please use the products within 6 months after delivery. If you store the products for a long time (more than 6months), use carefully because the products may be degraded in the solder-ability and/or rusty. Please confirm solder-ability and characteristics for the products regularly.
- C. Please use the products immediately after the package is opened, because the characteristics may be reduced in quality, and/or be degraded in the solder-ability due to storage under the poor condition.

#### K. REVISION

No.	DATE	DESCRIPTION	REMARK	VERSION
1	Jun.25,2019	Initial condition	TDA-M10220	V2.0
2	Jul.23,2019	Update product specification	TDA-M10220	V2.1
3	Jul.09,2020	Version update	TDA-M10220	V2.2